


Official "Print-n-Play" Version
Print out these pages according to the instructions on the last page and enjoy the excitement of Tic-Tac-Match with your family and friends with this free "Print-n-Play" version.

CARD BACKS






SYMBOL CARDS - BLUE



© Copyright 2020 WAY Funner Games, LLC | All Rights Reserved




SYMBOL CARDS - GREEN



© Copyright 2020 WAY Funner Games, LLC | All Rights Reserved




SYMBOL CARDS - RED



© Copyright 2020 WAY Funner Games, LLC | All Rights Reserved



SYMBOL CARDS - YELLOW



© Copyright 2020 WAY Funner Games, LLC | All Rights Reserved





(P)


(P)

© Copyright 2020 WAY Funner Games, LLC | All Rights Reserved



ID CARDS

CUT LINE FOLD LINE



PRINTING INSTRUCTIONS: Tic-Tac-Match Official "Print-n-Play" Version

- Print one sheet each of the "SYMBOL CARDS," "ACTION CARDS," and "ID CARDS."
- If desired, use the "CARD BACK" page to print the back side of the "SYMBOL CARDS" and "ACTION CARDS" but not the "ID CARDS."
- Cut out each card according to the cut lines. Pay close attention to the "ID CARDS" as they are folded to produce a double sided card (one side "O" the other side "X")
- Rules of play can be found on the following page.
- An Official Rules Booklet be downloaded and printed at TicTacMatch.com.

